

Pathways to Parents



The Reading Spine by The Literacy Company



Pathways to Parents

Supporting our children in their journey to becoming a reader is one of the most important things we can do as parents. There is great excitement when that first book appears in the book bag. Gradually, squiggles on the page become letters, letters become words and words give meaning. Ensuring our children become fluent, active readers allows them to make sense of the world around them, to ask and answer questions and to be led into worlds both real and imagined that are beyond their own experience.

In the **National Curriculum**, reading is divided into two strands: Word Reading and Comprehension. For many years, parents have supported their children to decode the words on the page.

However, comprehension is just as important. Children need to understand far beyond what those words say. There are various skills that can be practised to help improve comprehension:

- Clarifying vocabulary
- Retrieving key facts
- Summarising
- Inferring
- Predicting
- Unpicking an author's choice of language
- Analysing the structure and organisation of a text
- Making comparisons between and across texts (Y5&6)

As the National Curriculum says:

"Children need to read widely across
both fiction and non-fiction to develop
their knowledge of themselves and the
world in which they live, to establish
an appreciation and love of reading,
curriculum. Reading widely and often
they encounter words they would rarely
hear or use in everyday speech."


Like all of us, children develop favourite authors and sometimes struggle to know what to read next. Introducing children to new texts is essential if they are to develop a love of reading. Asking targeted questions will then improve comprehension so a child's understanding of the world can progress to the next level.

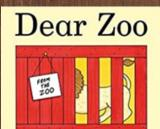
So, here at The Literacy Company, we have had enormous fun collating our Reading Spine for parents. For each year group, we have compiled a list of ten books (or authors) that we feel every child at that stage should read – one per half term and a couple for holidays. These books should inspire discussion and encourage a culture of reading for pleasure at home. They are age-appropriate in terms of their content and complexity but that is not to say they shouldn't dip into books from previous year groups. The most important thing is that your child enjoys what they read or have read to them. Hopefully, this list will help you both to know where to turn once one good read has come to an end.

On the back of each list, you will find a series of questions linked to each of the comprehension skills above. We hope this makes it easier to know what to ask when your child reads with you.

May these books take your children on some fabulous journeys! We look forward to hearing about how much you enjoy reading them together.


Nursery





Rod Campbell





















Nursery

Clarify vocabulary	 Which is the rhyming word? Which other words rhyme with this? What does (new word) mean? e.g. 'enormous', 'roar', 'invitation'.
Retrieve	Who/ what/ where/ which/ when?What happened to at the end?What is your favourite part of the book? Explain why you like it.
Summarise	 Retell the main events – beginning, middle and end. Show your child how to do this and encourage them to remember much of what happens, prompting with questions if necessary.
Infer	 Who is your favourite character and why? "I wonder what happened to that character?" Help your child elaborate on their ideas: "That character looks sad. Do you think it is because?"
Predict	 Look at the cover/ title/ blurb. Think about who/ what the characters, setting, events might be. Will this story have a happy ending? What might happen to the character in the end?
Structure and organisation	 Find the front cover, title, back cover, blurb. What does the author do? Follow the text with your finger from left to right and top to bottom and encourage children to do the same.
Language choice	 Find the rhyme/ repeated phrase. Join in when it comes up. Spot words that start with the same initial sound. Count or clap syllables in a word.


Reception

































Reception


Clarify vocabulary	 Are there any words you don't know the meaning of? Explain these to your child and use during other conversations. Which is the rhyming word? Which other words rhyme with this?
Retrieve	 Who/ what/ where/ which/ when? What happened to at the end? What is your favourite part of the book? Explain why you like it.
Summarise	 Retell the main events – What happened at the beginning, middle and end? Re-read stories multiple times to build fluency and understanding.
Infer	 How do the characters think/ feel/ react about the events as you read each page? How can you tell that? Who is your favourite character and why?
Predict	 Look at the cover/ title/ blurb . What/ who might the characters, setting, events be in this story? Will this story have a happy ending? What makes you think that?
Structure and organisation	 Find the labels, title, diagram, page, book cover, information on Discuss whether a book is fiction or non-fiction.
Language choice	 Can you find the rhyme/ repeated phrase? Join in when it comes up. How might the line finish? Which word might the author choose?
























STORY AND PICTURES BY MAURICE SENDAK












Clarify vocabulary	 Which word tells you about the character/ setting? Can you think of another word for? (or give examples of other words that mean the same.)
Retrieve	 Who/ what/ where/ which/ when? What happened at the end? Can you list all three places the main character visited? What is your favourite part of the book? Why do you like it?
Summarise	 Can you retell the main events to another family member who has not read the book? List 3 things that happen to the character in the story. What is the information telling us?
Infer	 How/ why did feel/ react? How can you tell that? What does this tell us about how (character) is feeling? Who is your favourite character and why?
Predict	 Look at the front cover/ title/ blurb. Who/ what might the characters, setting, events be? Will this story have a happy ending? What makes you think that? Did the character change in this story? How? Why?
Structure and organisation	 Find the labels, title, diagram, page, book cover, information on Support your child to use the contents page. e.g. On which page can I find information about? Discuss whether a book is fiction or non-fiction.
Language choice	 Find the rhyme/ repeated phrase. Join in when it comes up. How does the story start? Which words are used? What is your favourite word in the story, the poem, the information? Can you put it into your own sentence?




























Clarify vocabulary	 Find words which tell you about the character/setting. Can you think of another word for? Which word on this page means the same as?
Retrieve	 Give one reason thathappens/ the character behaves this way. Tell me about your favourite part of the book. Explain why you like it. Why did? What did? Where did? When did? Which two? Do you think this book is trying to give the reader a message? What is it? Under which sub-heading, would I find information about
Summarise	 Can you retell the story using one sentence per picture? What is this paragraph of information telling us? Sum up in one sentence.
Infer	 How did (character) feel when?/ Why was (character) sad /happy? How do we know? What does this certain line tell us? Why is it important?
Predict	 What does the cover/ title/ blurb make you think will happen? What is happening now? What happened before? What might happen next? Discuss the reasons for thinking this. Is this story similar to any others you have read or films you have seen? Are any characters like people you have met?
Structure and organisation	 Find the labels, title, subheadings, diagram, contents page, information on How do these help us to read the text? Find three facts about Support your child to use the index and glossary.
Language choice	 Find the words which tell us when things happen? Which words make this sound like a fairy story? What is your favourite word in the story, the poem, the information?

































Clarify vocabulary	 What does mean in this sentence? Use a dictionary to find out what words mean, maybe during a homework task. Use a thesaurus to find other words that mean the same as
Retrieve	 What is? Why had? Who else? What event? Why do? Where? Support your child to use the contents page/index/glossary to find information. Talk about your favourite part of the book. Explain why you like it.
Summarise	 Retell the main events in the story to someone else in the family. Which three words would you use to describe what the story is about/ about the character to someone else who hasn't read it?
Infer	 Why was (character) sad/happy/nervous? How do you know? How do you feel about (character)? Why? Encourage your child to use words from the book to back up their opinion. Discuss the themes in this story. (e.g. good over evil, weak over strong, friendship, magic).
Predict	 Look at the cover/ blurb/ inside cover and discuss what might happen in the story/ characters who may appear. What is happening now? What happened before this? What might happen next? Discuss your child's reasons using evidence from the text. Is the character similar to any other characters / people you know? How would they behave in this situation?
Structure and organisation	 Find the labels, title, subheadings, diagram, contents page, index, glossary and practise using them. Why is the word in bold print / italics? How does the writer make it interesting / engaging/ exciting in the first paragraph/ ending?
Language choice	 Can you find the repeated words/ patterns/ alliteration/ rhyme in the text? Find the words which move time on in the story. Which are the words which make this sound like a traditional tale, myth, adventure, sci-fi story?
































Clarify vocabulary	 Find one word which tells you about a character/ setting/mood. What does mean in this sentence? Discuss other words which could replace one in the text. During homework tasks, use a dictionary or thesaurus
Retrieve	 Which two? What is? Why had? Who else? What event? Where is? Support your child to use the contents, index, glossary, sub-headings. Discuss how the illustrations/diagrams/fact boxes/ sub-headings help us to find our way around the text. Why is the word in bold print / italics?
Summarise	 Retell the events in the story to someone else in the family who has not read the book. Use five words to describe what the story/ paragraph/ chapter is about. Can you choose three words to sum up the character/ setting?
Infer	 How do you feel about (character)? Why? How is the character feeling here? How do you know? Discuss the dilemma the character faced in the story? What did they decide to do? Why? What would you do? Who is the hero/villain/victim/champion in the story? How do you know?
Predict	 Use the cover/ blurb/ inside cover to think what might happen. Is the character similar to any other characters / people you know? Find details which tell us about the setting/atmosphere and discuss what might happen here? Have you been to/ read about a setting like this before? What is your impression of this place?
Structure and organisation	 Ask your child to tell you about the features of different types of information writing – letters, diary writing, non-fiction. Use the features to help you find information about Explain the theme of the paragraph or chapter.
Language choice	 Can you find the repeated words and any patterns in the text? Find the words which move time on in the story. Which are the words which make this sound like a traditional tale, a myth, adventure, sci-fi story? Do we know how the writer feels about this? How? Is there a message?
































Clarify vocabulary	 What does mean in this sentence? Find a word which means/ tells you about the character/setting/ mood. Why is the word in inverted commas? Discuss other words the author could have used instead of
Retrieve	 What is? Why had? Who else? What event? Why do? Why has? How do people feel about the? How do you know? How did react when? Support your child to use the contents, index, glossary, sub-headings to find information.
Summarise	 Use a sentence/ word to sum up each section / paragraph of the story. Use three words to sum up a character/ setting. What is the main idea?
Infer	 Is a fact or an opinion? How do you feel about? Why? How can you tell? Encourage your child to use evidence to back up their opinion. How does the writer feel about? How do you know?
Predict	 Use the cover/ blurb/ inside cover/ chapter name/ sub-heading to suggest what might happen. How might characters change throughout this story? Is the character similar to any other characters / people you know? How would they behave in this situation?
Structure and organisation	 Which difficulties did the character face? How did they deal with them? Do you agree with the way the problem was solved/ story ended? Would you do the same? Discuss. Were there any clues that would happen?
Language choice	 Discuss what the writer thinks or the different messages, moods, feelings and attitudes within the book. Which phrases help to show us this? How does the language choice tell you it was written a long time ago? What makes you laugh in this book? Why is it funny?
Making comparisons	 Are there any similarities and differences between (characters / settings / layout) How did the characters' reactions differ/ mood change when? What makes this book similar/ different to others you have read by the same author?







holes



















Clarify vocabulary	 Find words and phrases which show/tell you about Can you put this word in a different sentence? Why is the word in inverted commas? What other words or phrases could the author have used?
Retrieve	 What is? Why had? Who else? What event? Why do? Where? What evidence is there that this was written for? How does the writer show they had mixed feelings about? Support your child to use the layout features (contents, index, glossary, sub-headings, diagrams) to find information.
Summarise	 Which section of the text tells readers about Sum up each section / paragraph/ character in a word/ sentence. Skim this text and explain what it is about. Scan the text for e.g. dates/character names/setting names etc using numbers and capital letters to guide.
Infer	 Use every opportunity to ask your child to back up how they know in answer to your question. Encourage them to refer to the text to support their opinion. What impressions do you get of? Fact or opinion? How can you tell that (character) was determined to? Give two reasons why he does/doesn't want
Predict	 Use the cover/ blurb/ inside cover/ chapter name/ sub-heading to predict what is happening now/ before/ next? How might characters change throughout this story? Is the character/ story/ theme/ style similar to any other books you have read/ films you have seen? Discuss.
Structure and organisation	 How did he/she deal with their difficulties? Do you agree with the way the problem was solved? Would you do the same? Explain. Were there any clues that would happen? What is the purpose of the text? How do you know?
Language choice	 Find words/ phrases which make the passage seem Which words point to the purpose of the text? Which words tell us it was written a long time ago? Which bit of the text did you find funny? Why?
Making comparisons	 Choose two characters or settings and think about how they are similar or different. How did the characters' reactions differ/ mood change when? Who is your favourite author? Discuss their various books and how they are similar/ different.

Nursery

The Very Hungry Caterpillar The Button Book 0i Frog! We're Going on a Bear Hunt Peace at Last Julia Donaldson Dear Zoo The Tiger who Came to Tea Hairy McClary

Meg and Mog

Reception

Handa's Surprise The Pirates Next Door Katie series Oliver Jeffers Owl Babies The Queen's Knickers Funny Bones Usborne Illustrated Fairy Tales Nat Geo 1st book of Dinosaurs/ Space I Will Not Ever Never Eat a Tomato

Y1

Shhhh! Pumpkin Soup Winnie the Witch Benji Davies Princess Smartypants/ Prince Cinders Clean Up! Where the Wild Things Are Puffin Book of Fantastic First Poems Mrs Noah's Pockets The Disgusting Sandwich

Y2

Roald Dahl Anthony Browne Dr Seuss Little People Big Dreams Trolls Go Home Zoe's Rescue Zoo David Litchfield Paddington Horrid Henry Dragon Sitter series

Dick King Smith Jeremy Strong Flat Stanley An illustrated atlas Fantastically Great Women Beast Quest Famous Five series Mrs Pepperpot Captain Underpants Anne Fine

44

The Butterfly Lion Danny, Champion of the World Cressida Cowell David Walliams Diary of a Wimpy Kid 13 Storey Tree House Beaver Towers Charlotte's Web The Miraculous Journey of Edward Tulane Horrible Histories

Y5

Onjali Q. Rauf The Girl who Stole an Elephant Stories for Boys who Dare to be Different A Series of Unfortunate Events Percy Jackson Clockwork Anthony Horowitz Harry Potter The Narnia series The Unexpected Tale of Bastien Bonlivre

46

Wonder Holes The Eagle in the Snow You are Awesome Vashti Hardy The London Eye Mystery Windrush Child Cogheart Frank Cottrell Boyce A Place Called Perfect

